

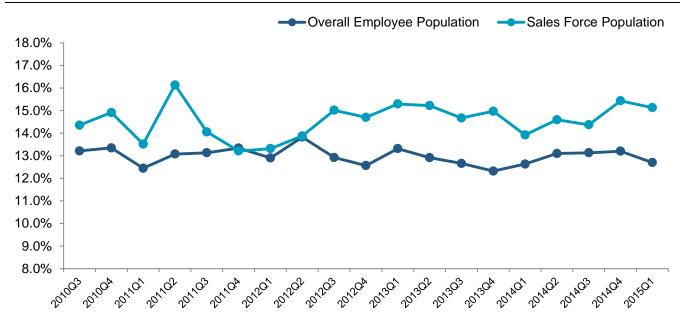
Making Sense of High Sales Force Turnover

Sales force turnover is on the rise in many key global markets, forcing HR and sales leaders to use preemptive measures to retain top sales talent.

Data on overall and voluntary sales force turnover rates is of huge value to our clients. Aside from its power to potentially justify and explain the reasons behind workforce movements, it can also be used to build an understanding of the overall hiring environment. If voluntary turnover begins to creep higher than the historical average, it usually indicates the job market has improved and that the competition for talent is on the upswing.

Sales roles have traditionally experienced higher levels of turnover relative to the overall population of employees, and so we decided to first look at those datasets to establish a baseline. Below, we illustrate overall employee turnover vs. overall sales force turnover across multiple quarters, as reported in our Radford Workforce Trends Reports:

Quarterly Global Average Turnover: Overall vs. Sales Population

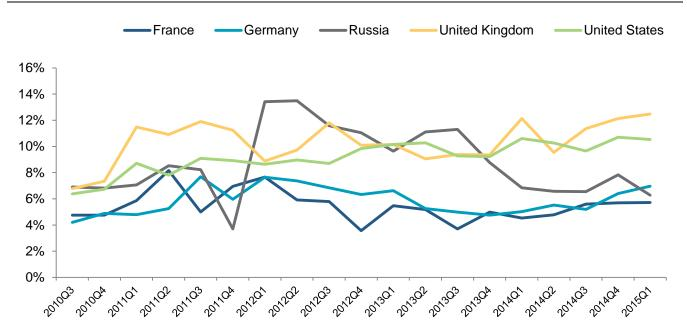


Source: Radford Global Sales Survey Workforce Trends Reports



As you can see, turnover rates for both cohorts have remained fairly steady since 2010, with the exception of a spike in sales force turnover at the beginning of 2011. And as expected, overall turnover rates for sales employees are higher than the overall population, tracking at 14-16% vs. 12-13%. However, when we look at country-specific data, we see far more diverse trends in turnover among sales employees, which reflect the many unique economic conditions of each market. To illustrate this point, the chart below displays voluntary sales force turnover in five key markets across multiple quarters, as reported in our Radford Workforce Trends Reports:

Quarter-by-Quarter Sales Force Median Voluntary Turnover

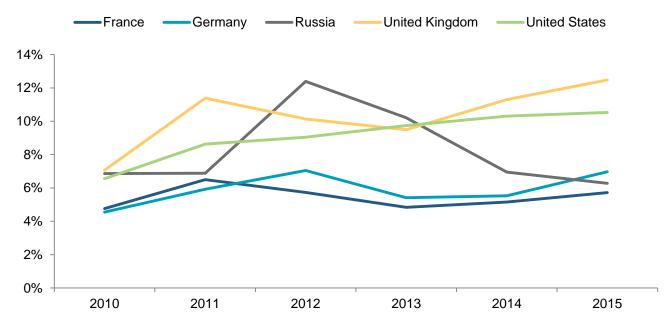


Source: Radford Global Sales Survey Workforce Trends Reports

The United Kingdom and the United States (in yellow and green, respectively) tend to track closely with one another, with both countries experiencing a slight upward trend in voluntary sales force turnover since the end of 2010. Meanwhile, France and Germany (in dark and light blue, respectively) tend to mirror each other, falling several percentage points behind the United Kingdom and the United States, and similarly showing a recent upward tick in turnover rates. The relationship between France, Germany and the United Kingdom reflects the relative growth in economic output across Europe. Russia, on the other hand, shows a high degree of volatility in this dataset — as does its economy— with voluntary turnover dropping as low as 4% at the end of 2011 before spiking close to 14% at the beginning of 2012. More recently, as the Russian economy has soured, turnover rates are dropping back to historical norms.

While looking at quarterly data reflects market movements, it also identifies seasonality in hiring patterns, including increased hiring in the first quarter of the year when companies are at the beginning of their budget cycle and reduced hiring in the summer months when most people are on vacation. When examining annual average voluntary turnover in the chart below, we remove the impact of seasonal patterns.

Annual Average of Quarterly Median Voluntary Turnover Since 2010



Source: Radford Global Sales Survey Workforce Trends Reports

Looking at annual turnover rates, we clearly see an upward voluntary turnover trend in the United States (see our recent articles <u>Software Sales Professionals are on the Move as the Technology Sector Booms</u> and <u>When is it Time to Get Worried about High Sales Force Turnover?</u>). Similarly, turnover rates are at a five-year high in the United Kingdom whereas Russia has experienced a sharp decline in voluntary turnover since 2012. As previously shown, France and Germany's voluntary turnover generally mirror each other.

Next Steps

An increase in voluntary turnover among sales employees is an ongoing obstacle to workforce stability that human resources professionals and sales leaders continue to work to mitigate. And it's becoming an even bigger concern in key regions that are experiencing the highest levels of turnover since before the Great Recession in 2008-09. Top sales professionals are more likely to leave their positions in a robust economy due to more job opportunities and that they can leverage higher market demand to move into a position that pays better, comes with a promotion or career advancement, or another benefit they are not receiving in their current position.

While managers should be careful in matching the higher earnings potential of rival companies, it would be prudent to consider pre-emptive measures that might reduce the chances of top performers job searching in the first place. The usual drivers of employee engagement, such as career advancement and organizational reputation, apply here. But when a company is worried about losing its top sales performers, they should also exploit the benefits that drive these employees to succeed, such as sales contests, SPIFFs, club memberships, luxury gifts, and leader boards. These can be relatively inexpensive ways to direct short-term financial rewards to the top sales professionals to let employees know they are valued.

Aon Hewitt Radford

To learn more about participating in a Radford survey, please <u>contact our team</u>. To speak with a member of our compensation consulting group, please write to <u>consulting@radford.com</u>.

Author Contact Information

Robert Miller
Partner
Radford
+44 20 7086.5044
rmiller@radford.com

About Radford

Radford delivers compensation data and advice to technology and life sciences companies. We support firms at every stage of development, from emerging start-ups to established multi-nationals. Today, our surveys provide in-depth compensation insights in more than 80 countries to over 2,650 participating organizations and our consultants work with hundreds of firms annually to design rewards programs for boards of directors, executives, employees and sales professionals. Radford is part of Aon Hewitt, a business unit of Aon plc (NYSE: AON). For more information on Radford, please visit radford.com.

About Aon Hewitt

Aon Hewitt empowers organizations and individuals to secure a better future through innovative talent, retirement and health solutions. We advise, design and execute a wide range of solutions that enable clients to cultivate talent to drive organizational and personal performance and growth, navigate retirement risk while providing new levels of financial security, and redefine health solutions for greater choice, affordability and wellness. Aon Hewitt is the global leader in human resource solutions, with over 30,000 professionals in 90 countries serving more than 20,000 clients worldwide. For more information on Aon Hewitt, please visit aonhewitt.com.

This article provides general information for reference purposes only. Readers should not use this article as a replacement for legal, tax, accounting or consulting advice that is specific to the facts and circumstances of their business. We encourage readers to consult with appropriate advisors before acting on any of the information contained in this article.

The contents of this article may not be reused, reprinted or redistributed without the expressed written consent of Radford. To use information in this article, please <u>write to our team</u>.

© 2015 Aon plc. All rights reserved.